


# PD44 Dispensing System A unique Patented Technology for Micro Dispensing

**Two-Component Materials** 



#### GRACO LIQUID CONTROL

### **Application**









#### PD44 Dispensing System Key Industries and Applications

#### **Applications**

- 4 Potting
- 4 Gasketing
- 4 Sealing
- 4 Encapsulation
- 4 Syringe Filling

#### Industries

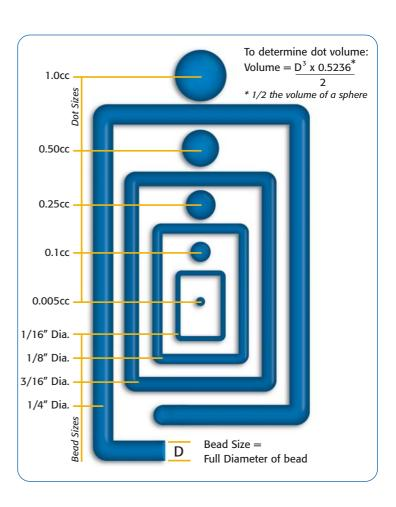
- 4 Automotive Electronics
- 4 Consumer Electronics
- 4 Medical
- 4 Sporting Goods
- 4 Automotive Components (ex: lighting)
- 4 Appliance
- 4 Product Assembly

#### **Exceptional Performance**

The PD44 is specifically designed to dispense small amounts of water thin to paste viscosity materials from 0.005cc's to 5cc's. The metering rods are matched with machined seals for improved seal life. There are no material hoses between the rod pump outlets and mixer inlet which eliminates potential ratio or shot size problems (phasing) due to hose expansion and contraction.

#### **PD44 Dispensing Systemfeatures**

- Specifically designed to accurately dispense shots of twocomponent epoxies, urethanes, silicone and most reactive resin systems
- · Improved low viscosity spool design
- Rod positive displacement metering
- · Precise mix ratio and shot repeatability
- Eliminates cleaning and potential hardening of materials in the valve



### How it works

#### Materials remain separate until injected into static mixer

The patented PD44 valve features balanced inlet/outlet spool assemblies that do not displace material while shifting from the reload to the dispense position. This allows pressure feeding of the "A" and "B" components up to 1200 psi during reloading while isolating the materials from the mixer inlet. Upon shifting to the dispense position without any material displacement, an accurate volume of "A" and "B" components is injected into the disposable mixer inlet by rod displacement metering technology.

#### Reload

Spools shift to the right

- · Material feed inlets are opened
- · Materials are transferred into the metering chambers by a pressurized feed system
- · Outlet ports are blocked
- · Metering rods are retracted to a precise position determining the volume of each material

#### Shift

The balanced spool assemblies shift to the dispense position

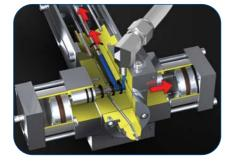
- Material path to the mixer inlet is opened
- · Material feed inlet ports are blocked
- · Metering rods remain in the retracted position

#### **Dispense**

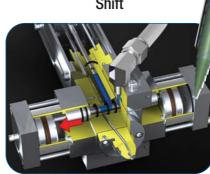
Metering rods drive down

- · A and B materials are simultaneously dispensed from the metering chamber into the disposable mixer
- A and B materials are dispensed at the predetermined ratio. Upon completion of the dispense stroke, the metering rod and spool assemblies shift back to the reload position

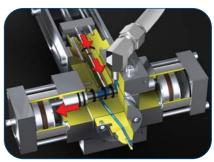
Reload



Shift



Dispense





### PD44 Valve

#### **Patented PD44 Metering Valves**

Meter, mix and dispense shots from 0.005 to 5 cc's and handle

material ratios from 1:1 to 25:1.

#### **Metering Drive**

#### "A" and "B" Precision Metering Rods

for accurate and repeatable volume ratio control

#### **Machined Seals**

for longer cycle life

#### Material Feed Inlet Block

#### Balanced Inlet/Outlet Spool/Sleeve Assembly

for accurate reloading and dispensing

#### **Upgraded Sensors**

for faster response and reliable position control for long term performance

Shroud and disposable mixer

#### **Metering Drives**

#### Manual control of shot size

Pneumatically-driven valves have micrometer adjuster to easily set the desired shot size. The micrometer features a locking mechanism to fix the selected shot size.



#### **Programmable Shot size control**

Linear actuator provides shot size control. Useful feature when a different programmable shot size is required.



#### Programmable flow and shot size control

Electric drive motor allows programmable shot size and flow rate. This is important when adapting the PD44 valve to X-Y-Z motion tables and to provide precise flow rate control when applying continuous beads of material.



### Controller

#### **Pneumatic controller**



### Used for Manual and Programmable Shot Size Control

Sensors in the valve monitor the position of the spool assemblies and metering rods. These sensors interface with the control panel to assure proper valve operation. PD44 systems can help you save material and labour costs for a variety of dispensing applications, whether you are using manual, semi-automated or automated manufacturing processes.

#### **Electric controller**




### Used for Programmable Flow and Shot Size

This free-standing table-top controller includes a NEMA 23 stepper motor for precise flow and shot control.

Other features include:

- A monochrome touch screen, audio alarm and foot switch
- · Seven programmable shot sizes and flow rates
- Customer I/O connections for integration with auxiliary equipment.

#### **Controller Screen Shots**



**PD44 Controller** 

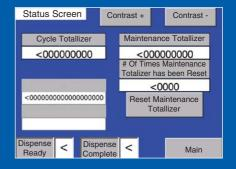
· Simple operator interface

for day to day operation

Screen	Shot Size I	Shot Size 5	Shot Size 9
	=000.00	=000.00	=000.00
Slect Shot Size	Shot Size 2	Shot Size 6	Shot Size 10
=0	=000.00	=000.00	=000.00
Number of Strokes	Shot Size 3	Shot Size 7	
	=000.00	=000.00	
<00000	Shot Size 4	Shot Size 8	
Amount per Stroke in %	=000.00	=000.00	į –
<000.00	Duma C		Main
Pump Control		Ontrol	iviairi

#### **Shot size screen**

- Programmable shot sizes for fast operator set-up
- Shot size storage for quick change between parts



#### **Status screen**

- System monitoring for productive planning
- Scheduling preventative maintenance

#### Anti-gel/purge timer to protect static mixer from curing

· Password protection for added security

### **Systems**

#### **Feed System**

#### **Cartridge Feed Systems**

Cartridges of various sizes can be placed in pressurized retainers to allow low to medium viscosity materials to transfer to the PD44 valve.

#### **Transfer Pumps and Rams**

Low to high viscosity materials can be pumped directly from bulk containers using pail and drum rams, transfer pumps and feed hoses as required.

#### **Reservoir Tanks**

Various sized reservoir tanks can be used to transfer low to medium viscosity materials to the PD44 valve.







#### **Complete System**

PD44 with pneumatic controller, manual micrometer shot adjuster and dual one gallon transfer pump feed package.



## **Technical Specifications**

"A" and "B" Metering Rods
Optional materials include stainless steel rod with UHMW polyethene tube and a tungsten rod with UHMW polyethylene tube.
Ratio Range
Cycle Rate
Balanced Inlet/Outlet Spool Assemblies
Material Feed System
Accessories level controls, agitators, follower plates, vacuum degassing, nitrogen blanketing, etc. are readily available.
Mixers
Disposable Needles
Metering Drives
A linear resistive transducer air cylinder providing electronic shot size control.  A stepper or servo ready lead screw actuator for precise shot and flow control.
Machine Controls
motor driven contacts include a NEINT 25 stopper motor readming shot size and now rate contact.
Dimensions
Weight
Service Requirements



#### **ABOUT GRACO**

Founded in 1926, Graco is a world leader in fluid handling systems and components. Graco products move, measure, control, dispense and apply a wide range of fluids and viscous materials used in vehicle lubrication, commercial and industrial settings.

The company's success is based on its unwavering commitment to technical excellence, world-class manufacturing and unparalleled customer service. Working closely with qualified distributors, Graco offers systems, products and technology that set the quality standard in a wide range of fluid handling solutions. Graco provides equipment for spray finishing, protective coating, paint circulation, lubrication, and dispensing sealants and adhesives, along with power application equipment for the contractor industry. Graco's ongoing investment in fluid management and control will continue to provide innovative solutions to a diverse global market.

#### **GRACO LOCATIONS**

#### CONTACT

MAILING ADDRESS P.O. Box 1441 Minneapolis, MN 55440-1441 Tel: 612.623.6000 Fax: 612.623.6777

#### **AMERICAS**

MINNESOTA
Worldwide Headquarters
Graco Inc.
88-11th Avenue N.E.
Minneapolis, MN 55413

#### **EUROPE**

BELGIUM
European Headquarters
Graco N.V.
Industrieterrein-Oude Bunders
Slakweidestraat 31
3630 Maasmechelen,
Belgium
Tel: 32.89.770.700
Fax: 32.89.770.777

#### **ASIA PACIFIC**

JAPAN Graco K.K. 1-27-12 Hayabuchi Tsuzuki-ku Yokohama City, Japan 2240025 Tel: 81.45.593.7300 Fax: 81.45.593.7301

#### **ASIA PACIFIC**

CHINA Graco Hong Kong Ltd. Representative Office Room 118 1st Floor No.2 Xin Yuan Building No.509 Cao Bao Road Shanghai, P.R. China 200233 Tel: 86.21.649.50088 Fax: 86.21.649.50077

#### **ASIA PACIFIC**

KOREA Graco Korea Inc. Choheung Bank Building 4th Floor #1599 Gwanyang-Dong, Dongan-Ku, Anyang-Si, Gyunggi-Do, Korea 431-060 Tel: 82(Korea).31.476.9400 Fax: 82(Korea).31.476.9801

All written and visual data contained in this document are based on the latest product information available at the time of publication. Graco reserves the right to make changes at any time without notice.

Graco is certified ISO 9001.

Europe +32 89 770 700 FAX +32 89 770 777 WWW.GRACO.BE